
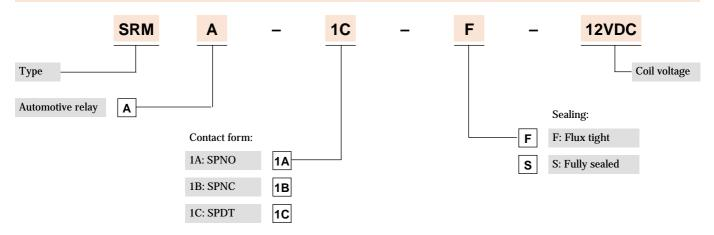


Power Relay

- Low profile, light weight
- Flux tight or fully sealed versions available
- TV-5 rating available
- UL/CSA/TUV recognised



Options and ordering codes



Contact rating

| Contact form | 1A (SPNO) | 1B, 1C | 1C (SRMA type) |
|---------------------------------|-----------|--------|----------------|
| Maximum switching power | 1750VA | 210W | |
| Maximum switching voltage | 250VAC | 30VDC | |
| Maximum switching/carry current | 12A | | 15A |
| TV rating | TV-5 | - | - |

UL, CSA and TUV safety approval ratings available on request VDE version available on request

Specifications

| Contact material | | AgSnInO | | |
|----------------------------|---------------------------|--|--|--|
| Initial contact resistance | е | 50mΩ Max 100mΩ Max for SRMA | | |
| Operate time | | 15ms Max (at rated voltage) | | |
| Release time | | 5ms Max (at rated voltage) 10ms Max for SRMA | | |
| Nominal operating power | | Approx. 360mW Approx. 640mW for SRMA | | |
| Insulation resistance | | 100MΩ at 500VDC | | |
| Breakdown voltage | Between coil and contacts | 1500VAC (for 1 minute) | | |
| | Between open contacts | 500VAC (for 1 minute) | | |
| Vibration resistance | Operating extremes | 10~50Hz, amplitude 1.5mm | | |
| | Damage limits | 10~50Hz, amplitude 1.5mm | | |
| Shock resistance | Operating extremes | 10G | | |
| | Damage limits | 100G | | |
| Ambient temperature | | -30~+60°C -40~+85°C for SRMA | | |
| Life expectancy | Mechanical | 10 x 10 ⁶ operations (frequency 18,000 operations/hour) | | |
| | Electrical (at max load) | 1 x 10 ⁵ operations (frequency 1,200 operations/hour) | | |
| Weight | | 10g | | |




Coil specification SRM

| Rated voltage | Rated Current ± 10% at 25°C (mA) | Coil Resistance ± 10% at 25°C (Ω) | Max continuous voltage at 25°C | Pick up voltage (Max) at 25°C | Drop out voltage (Min) at 25°C | Power consumption at rated load |
|---------------|---|--|---|----------------------------------|-----------------------------------|---------------------------------------|
| 3 | 120 | 25 | | | | |
| 5 | 73 | 69 | | | | |
| 6 | 60 | 100 | 130% | 75% | 10% | |
| 9 | 40 | 225 | of rated | of rated | of rated | Approx. 360mW |
| 12 | 30 | 400 | voltage | voltage | voltage | |
| 24 | 15 | 1600 | | | | |
| 48 | 7.5 | 6400 | | | | |

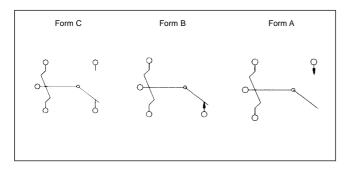
Coil specification SRMA

| Rated voltage | Rated Current ± 10% at 25°C (mA) | Coil Resistance ± 10% at 25°C (Ω) | Max continuous voltage at 25°C | Pick up voltage (Max) at 25°C | Drop out voltage (Min) at 25°C | Power consumption at rated load |
|---------------|---|--|---|----------------------------------|-----------------------------------|---------------------------------------|
| 9 | 71.4 | 126 | 120% | 65% | 5% | |
| 12 | 53.5 | 225 | of rated | of rated | of rated | Approx. 640mW |
| 24 | 26.7 | 900 | voltage | voltage | voltage | |

Dimensions mm



Wiring diagram



PCB layout

